

Storytelling Class

Today's class

- Warm up Qs
- Storytelling demonstration and discussion
- Key concepts
- About next week

Warm Up Questions

- 1. Why do children like stories and storybooks?
- 2. What can we teach with storytelling?
- 3. Have you used storybooks with children? What was effective and what did you learn from the experience?
- 4. What techniques can you use with stories? How can we keep children's attention?











Storytelling demonstration

Think about what techniques, materials, questions, I used to make the storytelling more interesting.

Discuss with your partner.

Magic Bag / Box

- gets interest
- good for curiosity
- vocabulary
- flashcards/realia





Realia & Toys

- tactile learners
- meaningful
- experience
- demonstration
- interactive





Brainstorm

- Find out what the students know
- Warm up the topic
- Activate background knowledge
- Prepare the learners



Set the context

examples: animals > <u>zoo</u> food > ? toys > ?

Lesson planning with "Context"

Today's topic: Thanksgiving



General topic:

Festivals

Can you list some festivals?


Halloween, Christmas, Pepero day.....

First questions:

How was your Chuseok this year? Where did you go? What did you eat?

Lesson planning with "Context"

Today's topic: Volcanoes



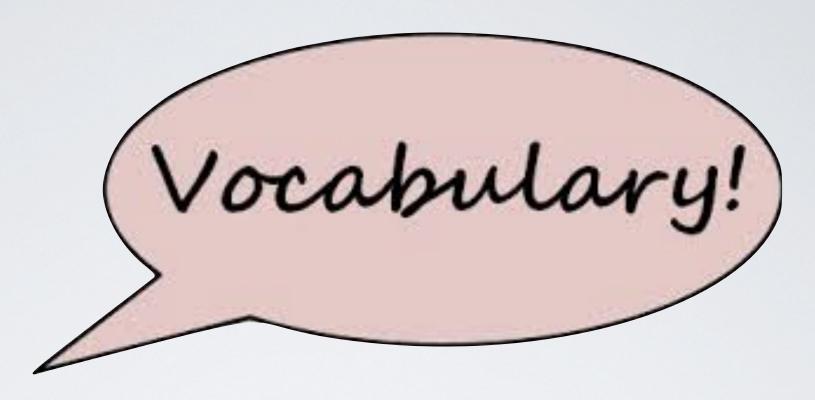
First question:
Have you been
to Jeju?

Hallasan




map of Jeju





Pre-teach vocabulary

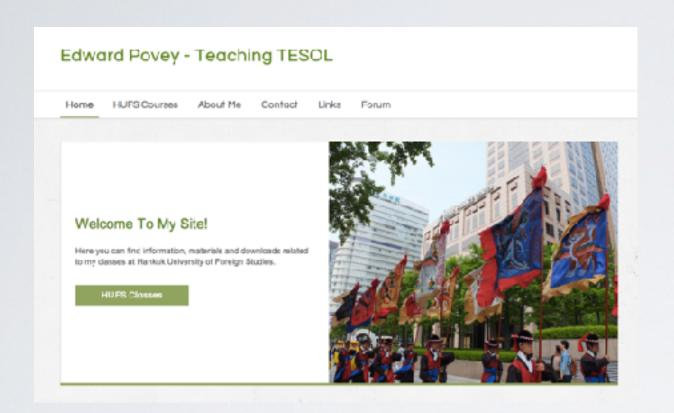
- Select essential words (key words)
- Elicit (Ask)
- Explicitly teach (e.g. with flashcards)
- Check (CCQs concept checking questions)
- Review



Personalizing


- Young learners relate everything to their own life
- Link the topic with the learners
- Experiences, home life, opinions

My website: www.edwardtesol.com



Go here for course information and materials downloads
HUFS Courses > TPEC YL Storytelling

Spend 10 minutes looking through the website, especially the TESOL and Links menus. Find something interesting to report to the group.



Name the

Favorite Picture


Write about a

picture.

Find words

Short-a P

Independent Reading Management Kit, by Beverley Jones and Maureen Lodge p.117~~



Name	Date				
3/5	FICTION I				
F.	Independent Reading Contract				
Book Title					
				hard	

Reading	Writing	Skills
(Choose)	(Choose)	(Choose)
Read to yourself.	Story Beginning Draw a picture and write about it.	Question and Answer Write a question and answer it.
Read to a friend.	Character Stars Name the characters.	Syllable Sort Find words with one or two syllables.
Read	Favorite Picture Write about a picture.	Short-a Poster Find short-a words.

. 9

- 1. Storybook themes
- 2. Graded vs. authentic readers
- 3. Top down vs. Bottom up processing

Storybook Themes

10 Recurring Themes In Children's Stories

- 1. Courage
- 2. Friendship
- 3. Belonging/Identity
- 4. Family
- 5. Loss/Grief
- 6. Growing Up
- 7. Anger
- 8. Suffering
- 9. Jealousy
- 10.Love

Task:

Think of 3 specific examples you might find in a children's story.

Example:

Learning to share toys with your classmates. (friendship + jealousy)

Authentic stories vs. Graded readers





What do you think this means? Discuss with your partner.

Authentic stories vs. Graded readers

<u>Authentic</u>: Real-life, used outside of the classroom by native speakers

<u>Graded</u>: Designed for the classroom, carefully leveled for different stages of learning.

- 1. How do you think the language and story content of authentic and graded stories might be different?
- 2. Let's look at some graded readers. What are they designed for? How are they different from your storybooks?

^{*} Graded readers = Basal readers (p.16)

Bottom up vs. Top down



We are up here.

Two are big and blue.

It is in the blue one.

The little one is funny.

Is it big and red?

Find the big one now.





Bottom up

VS.

Top down

Themes

Context

Moral

Background knowledge

Letters
Words
Numbers
Nouns, Verbs...





Background knowledge is stored in schema.

"schema theory"


CHAPTER I

Down the Rabbit-Hole

Alice was beginning to get very tired of sitting by her sister on the bank, and of having nothing to do: once or twice she had peeped into the book her sister was reading, but it had no pictures or conversations in it, `and what is the use of a book,' thought Alice `without pictures or conversation?'

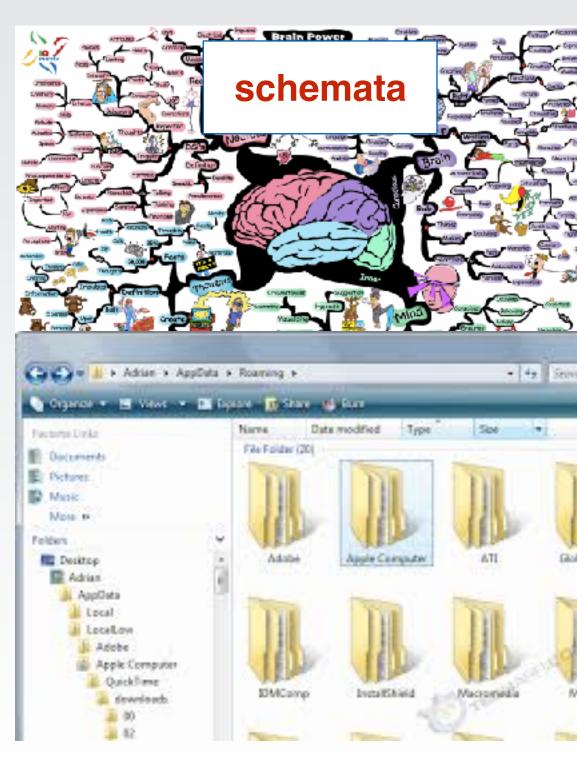
So she was considering in her own mind (as well as she could, for the hot day made her feel very sleepy and stupid), wheth a daisy-chain trouble of getti daisies, when





Why is this important?
Teachers need to activate schema.

= help students to use their background knowledge.



Reading and Listening Processes

VIDEO

Berlitz Commercial

http://www.youtube.com/watch?v=0MUsVcYhERY

Reading and Listening Processes

VIDEO




The coastguard misheard part of the word. Is it bottom-up or top-down processing?

Reading and Listening Processes

STORY



Is it bottom-up or top-down processing?



How many circles can you see?
How many triangles?

'미국은 최근의 셰일 혁명으로 원유 생산량이 자국 내 정제능력을 초 과한 상태다. 더구나 최근의 국제유가 하락으로 셰일 업체들의 압박 이 가중될 것이라는 전망이 우세한 상황이다. 이 때문에 서머스 교수 의 주장은 셰일 업계를 살리는 동시에 미국 경제를 재도약시키는 묘 안이 될지 모른다는 기대가 나오고 있다.'

How much do you think I understand?

Am I using top-down or bottom-up processing?

Bottom up vs. Top down

What can we teach using "bottom up" and "top down" processing?

Bottom up: letters, sounds, words, sentences, grammar

Top down: Connections (text-to-self, text-to world, text-to-text, text-to-media)

Text-to-Self

Chapter 3 Tree Varieties

Beautiful, glorious trees are steadfast elements of the landscape. They lend shalter to birds and other wildlife and provide shade, too. And trees are more versable than many people assume, with a range of leaf colors and types, branch petterns, full-grown sizes, and seasonal structures. In addition, trees can serve as focal points for a yard, adding an attractive piece around which to organize flowerbeds or other garden accents. But choosing among all the varieties of trees



can be confusing, which is why the Better Horses and Gardens Plant Encyclopedia guide to trees can help. You'll find trees organized in several ways. Start with an alphabatical list and browse using photos. Or view by common name or scientific name. If you know the mature star you're tooking for, you'll be able to quickly sort through possible selections for your yard and eliminate trees that are outside your USDA Hardiness Zono.

The Trees section of the Plant
Encyclopedia will also alert you to leaser
known trees that you might not have
considered, as well as growth type
(slow- or first-growing).
http://www.btg.com/gardening/plant-dictionary/tree



A connection between a book and your life or experience


"I have acorns in my backyard!"

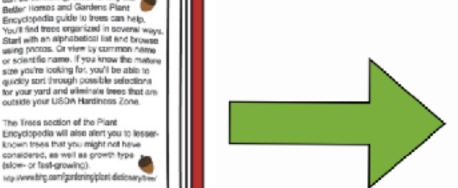
Make, Take & Teach

Text-to-World

Chapter 3 Tree Varieties

Beautiful, glorious trees are steadfast tements of the landscape. They lend helter to birds and other wildlife and vevide shade, too. And trees are more ersatile than many people assume, with a range of leaf colors and types, branch atterns, full-grown sizes, and seasonal tructures. In addition, trees can serve as focal points for a yard, adding an attractive piece around which to organize owerbeds or other garden accents. But osing among all the varieties of trees








A connection between a book and events in the real world

Oak trees can be found in many regions across the U.S.

Make, Take & Teach

Text-to-Text



A connection between a book and another book or text that you have read




"I read about this kind of a spider in another book too!"

Make, Take & Teach



It reminds me of something I have seen or heard before...



Bottom up vs. Top down

Analyze your storybook. How could you use it of teaching:

Bottom up: letters, sounds, words, sentences, grammar

Top down: Connections (text-to-self, text-to world, text-to-text, text-to-media)

Storytelling HW for Next Week:

- 1. Read the Week 2 'Four good reasons' (p.15~) and answer the questions on p.14
- As you read, <u>highlight</u> words and sentences to discuss next week.
- Choose some key information that you would like to discuss with a partner.
- Think of your experiences and opinions related to the content of the reading.
- Take a note of any questions you have.