

YL Materials Design & Development

Today's class

- Introduction activities
- · Introduction to course, syllabus and website
- About next week

- Please call me 'Edward' or just 'teacher'!

Email: edpovey@hotmail.co.uk

Website: edwardtesol.com



TPEC YL MD+Story s24
Kakao chat group

Name Cards





Icebreakers

An 'icebreaker' is an activity, game, or task that is used to warm up the conversation among learners and help them to introduce themselves.


Remembering names

Name Chain game 'English Edward', 'Pirate Peter'.....



Star Game Icebreaker

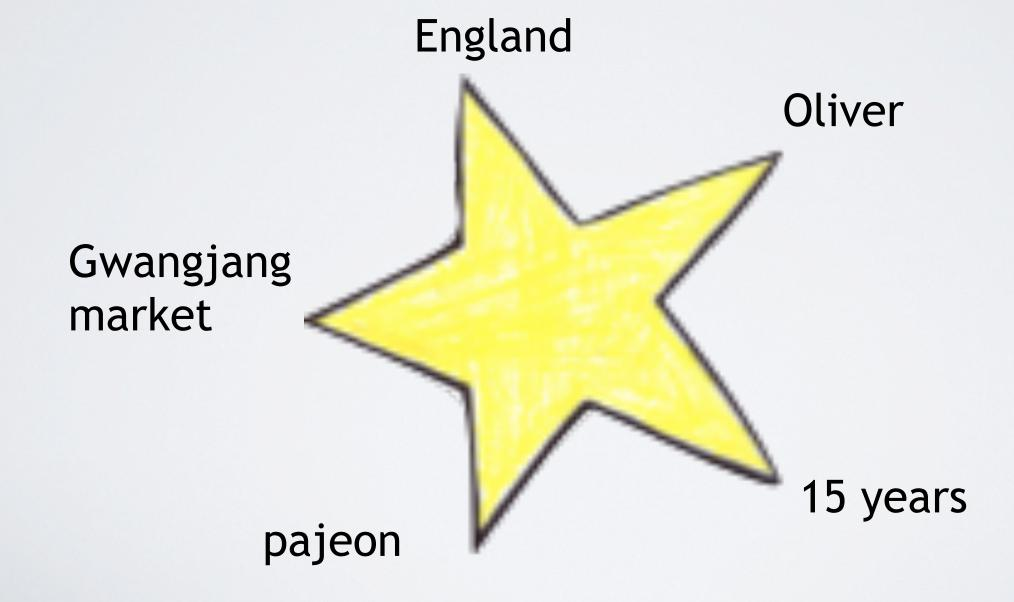




Star Game

Here are 5 answers about me. You need to guess the question!

What
Where
When
Who
Why
How
Which









Line up game

Line up according to:

- 1. How long it takes you to get to HUFS.
- 2. The month of your birthday.
- 3. What time you went to bed last night.
- 4. How many years of teaching experience you have.
- 5. Which age Ss you usually teach / want to teach.

http://myparadigmshift.org/101-ways-to-line-up-a-group-a-classic-team-building-and-icebreaker-activity/



Class photo

What are 'materials'?

Materials are anything used by teachers or learners to facilitate language learning.

- textbooks, worksheets
- word cards, board games
- audio recordings, video clips
- stories, songs, poems
- digital presentations (PPT files)
- newspaper and magazine articles
- recipes, photographs, brochures
- notes, drawings, tables, diagrams

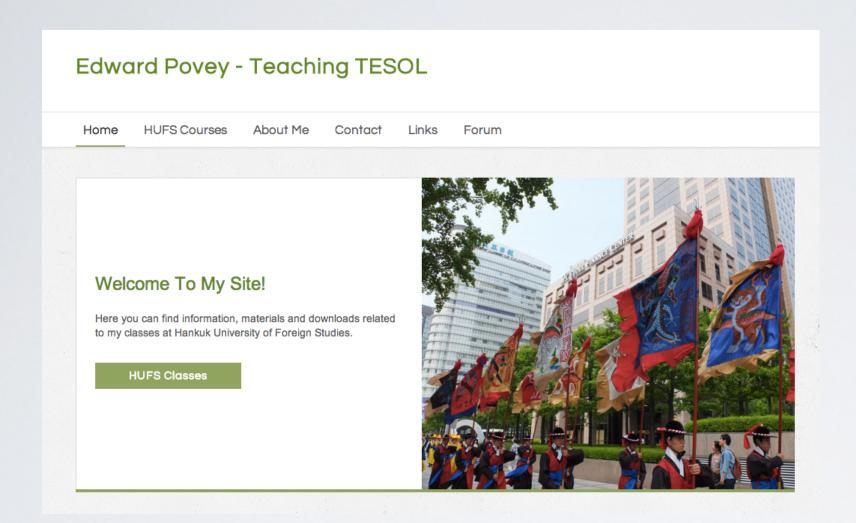
Materials can be found, or created by the teacher or the learner.

Why study materials development?

All language teachers

- use materials
- select materials
- create or alter materials
- create opportunities for learners to interact with materials
- integrate materials into lesson sequences

My website: www.edwardtesol.com



Go here for course information and materials downloads HUFS Courses > TPEC YL Materials

Spend 10 minutes looking through the website, especially the TESOL and Links menus. Find something interesting to report to the group.

Coursebook

Let's take a look at the coursebook.

YL TESOL CERTIFICATE PROGRAM SPRING 2017

MATERIALS DEVELOPMENT

FOR YOUNG LEARNERS

Materials HW for Next Week:

1. Read the Week 2 'Considerations for teaching young learners' (p.9~28) and complete the table on p.8 with info from the text and your ideas.

